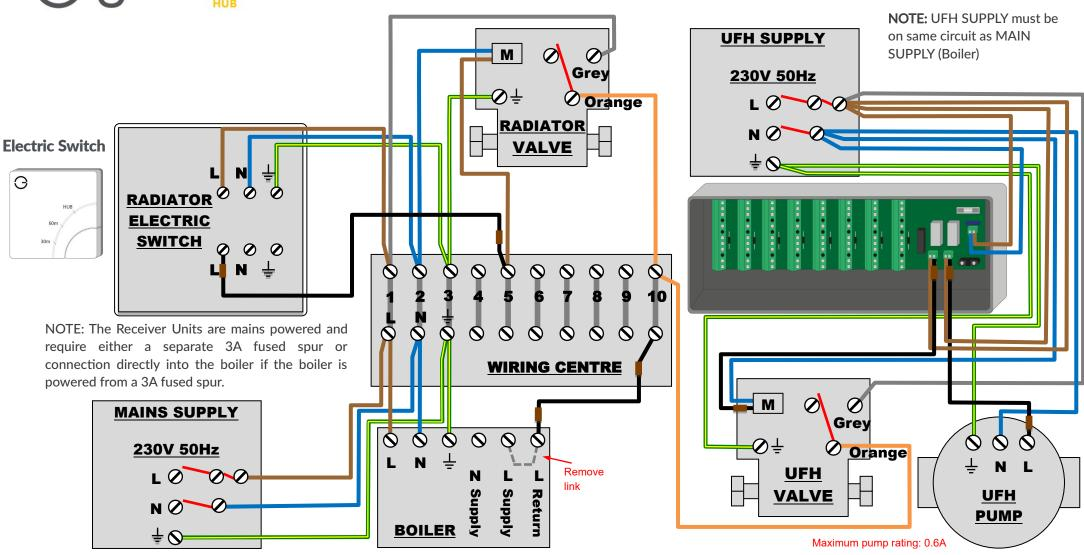
genius

Powered Room Thermostat - Multi Zone UFH







TIP Take a photo of the existing wiring before you start to help you remember.

For more wiring diagrams see: www.geniushub.co.uk/wiring

NOTE: The underfloor heating manifold must be capable of circulating water with all actuators closed.

NOTE: The Underfloor Wiring Centre terminals for the Zone Valve and Manifold Pump are **Volt-Free**.



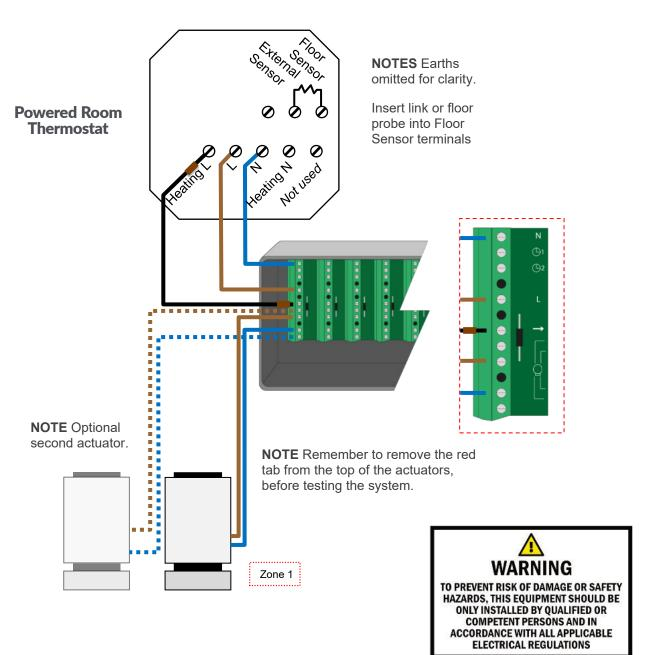
TO PREVENT RISK OF DAMAGE OR SAFETY HAZARDS, THIS EQUIPMENT SHOULD BE ONLY INSTALLED BY QUALIFIED OR COMPETENT PERSONS AND IN ACCORDANCE WITH ALL APPLICABLE ELECTRICAL REGULATIONS

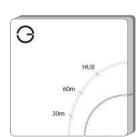
Powered Room Thermostat - Multi Zone UFH (Actuators)



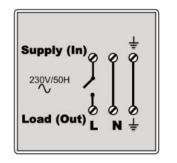


Internal Wiring Diagram



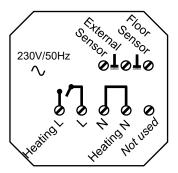


Electric Switch



Powered Room Thermostat





TIP: Take a photo of the existing wiring before you start to help you remember.

For more wiring diagrams see: www.geniushub.co.uk/wiring